Wall Street and Commercial Real Estate

Everett (Allen) Greer, MAI, FRICS, AI-GRS Greer Advisors, LLC

March 27, 2017 – KOR

Goals of Presentation

- New News!
- Market Drivers
- Capital Markets REITs/CMBS
- Real Estate Performance
- Conclusions

Note: PPT Deck will be posted to <u>www.GreerAdvisors.com</u> Most information is updated via Newsletter, sign up on web site.

Market Drivers

Market Drivers

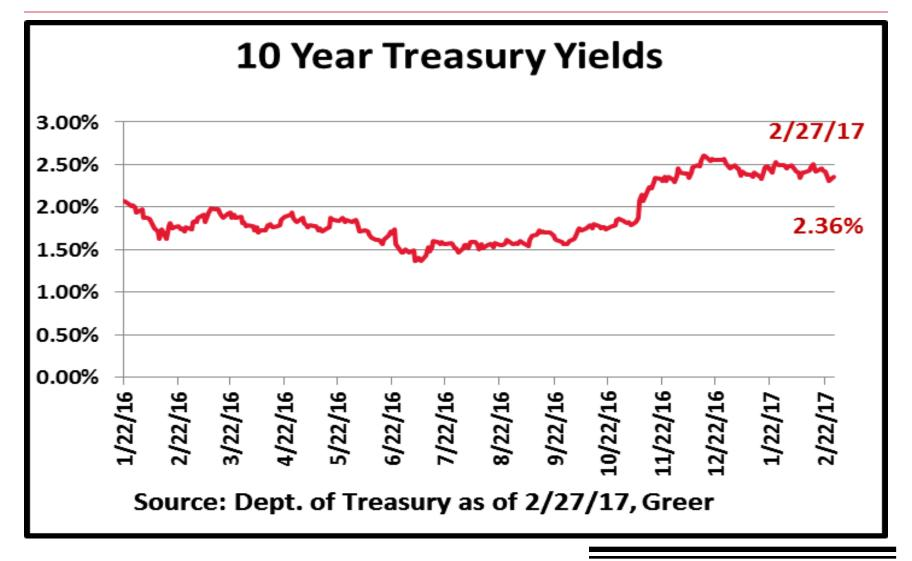
Supply / Demand – Drives Vacancy (1) & Rents (2)

- Most Demand ties to Jobs Results Impact Rent & Vacancy
 - Office FIRE Employment, Portion of Service Employment
 - Retail Household (HH) Formations, Income Growth
 - Industrial Manufacturing & Distribution (Logistics)
 - Multifamily HH Formations, non-Top 25% HH Income
 - Hotel Corporate Travel Office & Industrial Employment

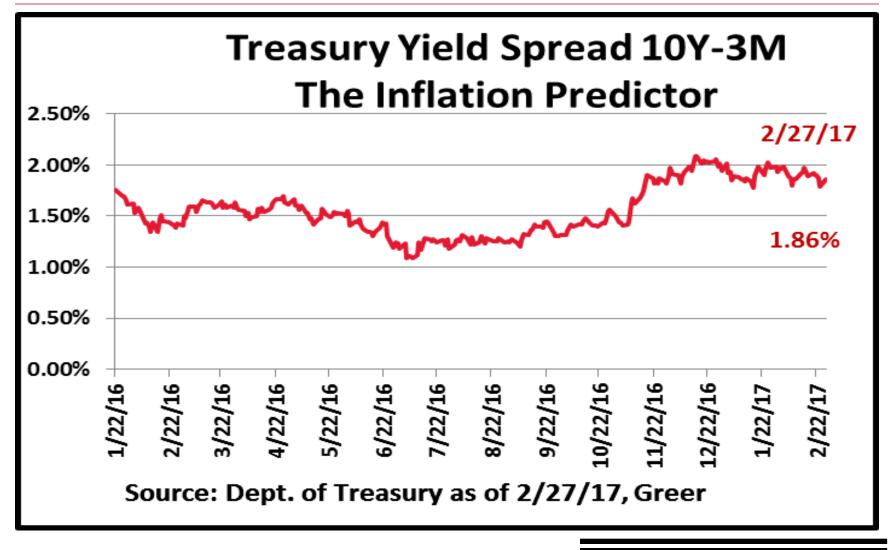
Financing – DRIVES VALUE!

- Availability
- Rate and Term
- Leverage
- Recourse
- International Investment ** New

Interest Rate

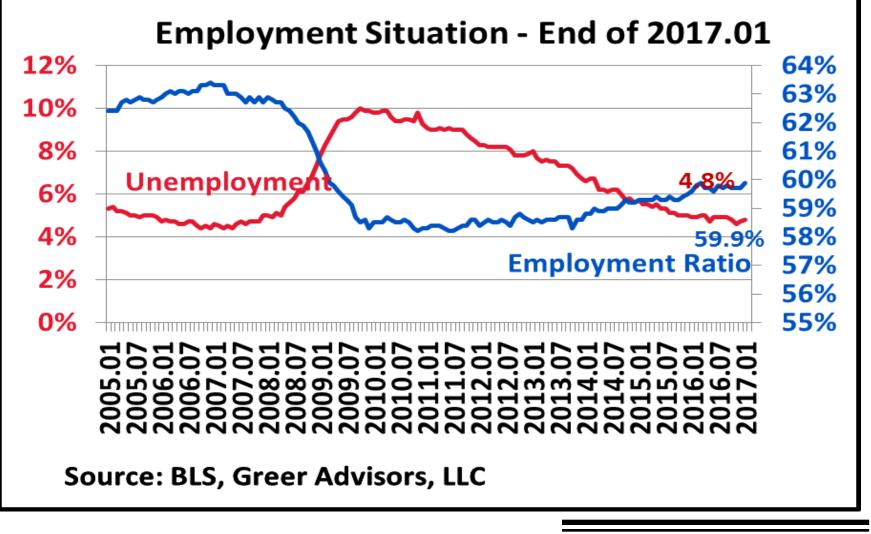


Inflation

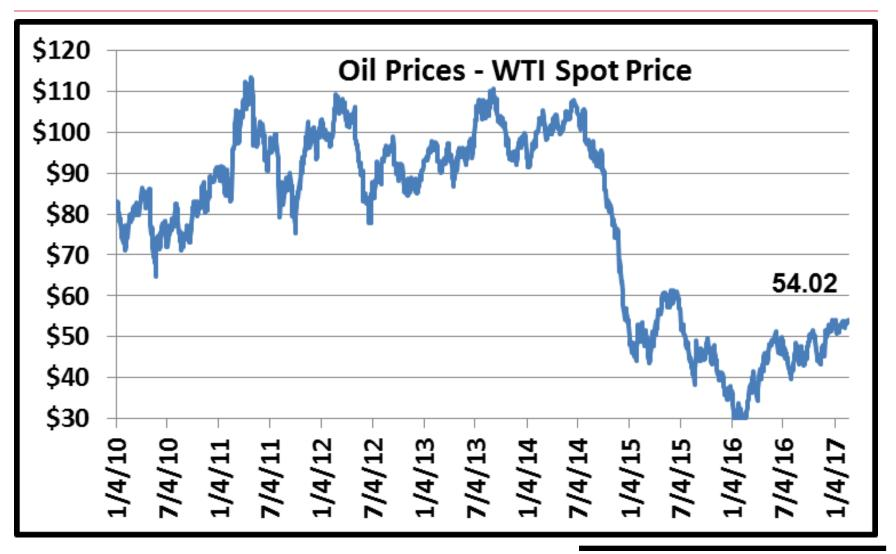


Comment: Chinese Debt

Key Economic Indicators

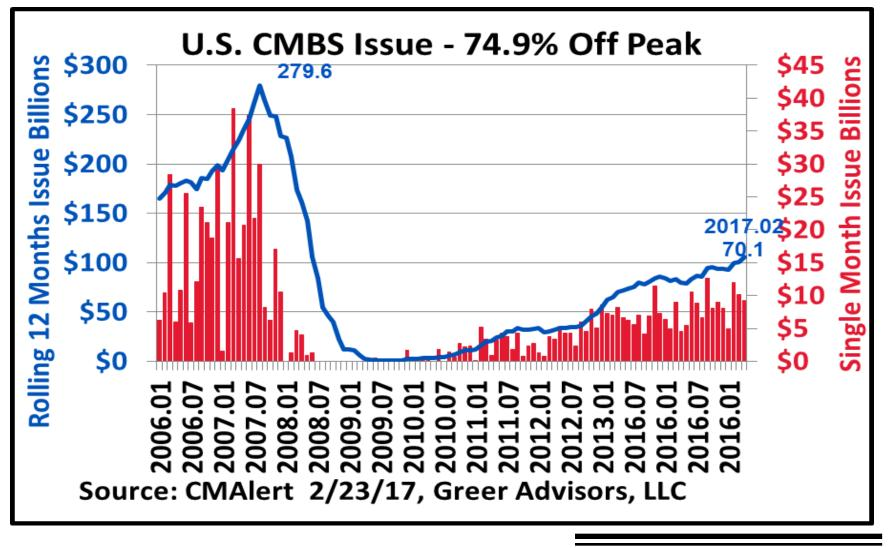


Oil Prices Remain Low, EIA as of 2/21/2017

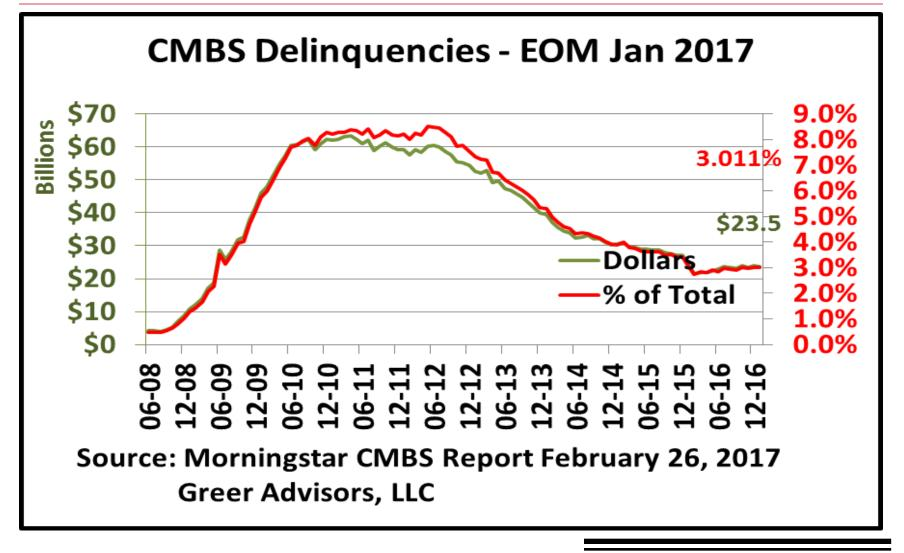


Real Estate Capital Markets

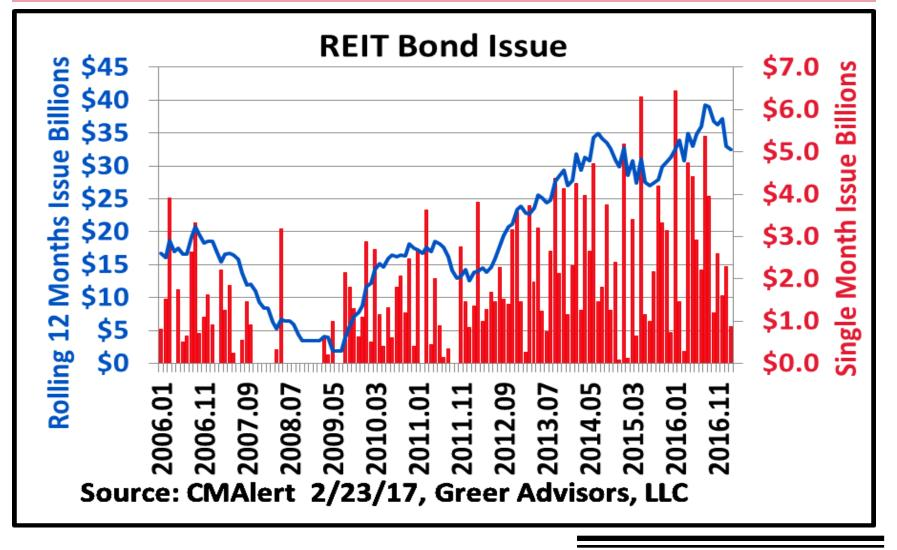
CMBS Issuance - Rising from Floor



CMBS Delinquencies – Rise, Fall & Stabilize



REIT Bond Issuance – Continued Growth



Real Estate Market Performance

Real Estate Market Performance

- This is an Interactive Live Segment of the Presentation, with live Rent / Vacancy / Construction / Absorption data for ALL markets in the U.S. from CoStar.
- Most markets are now above 2007 rent levels



Conclusions and Forecast

- The Presidential Election outcome was good for Commercial Real Estate.
- Less government spending should help keep rates low
- A softening of Dodd Frank (per Trump's Plan) could be good for Commercial Real Estate. Soften not eliminate!
- Rent & Vacancy rates continue to improve across the Country for most markets and most property types
- Rent & Vacancy rate continue to improve across most of SoCal for most markets and most property types
- Most Markets are now well above 2007 Rent Levels
- Continued Low Oil Prices Are Keeping Interest Rates Low

Conclusions and Forecast - continued

- Chinese Restrictions on Exporting of Currency Might Impact Demand for U.S. Real Estate, especially in Top markets
- A Sudden Rise in Oil Prices Could be Devastating
- Tech & Oil Markets Have Improved the Most
- CMBS Issue has steadily increased since the 2007/2009 fall, but remains much lower than pre-fall levels, i.e. good thing
- CMBS Delinquencies Have Stabilized Around 3%
- 2017 Forecast CRE will increase 2-5% in value in most markets
- REITs Will Remain "Off the Charts"

